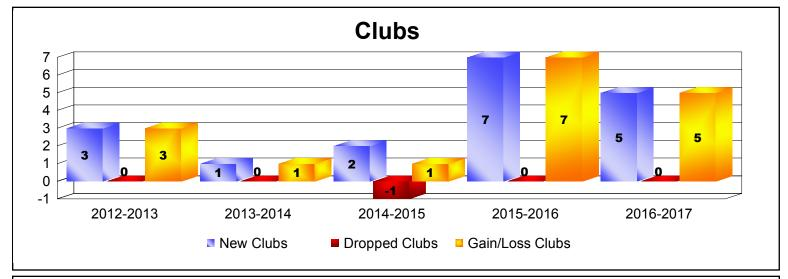
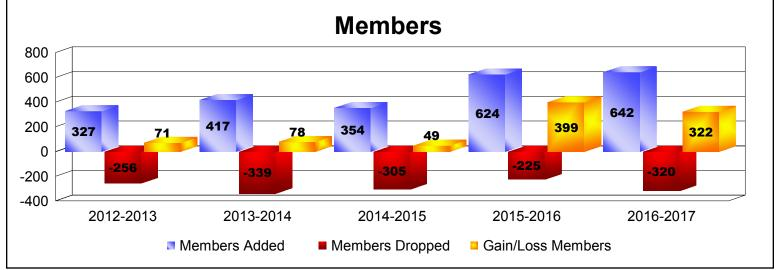
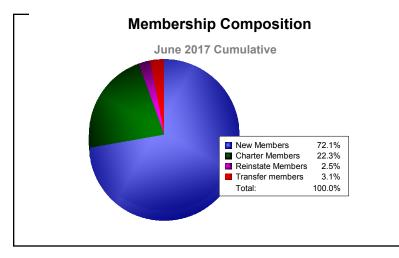
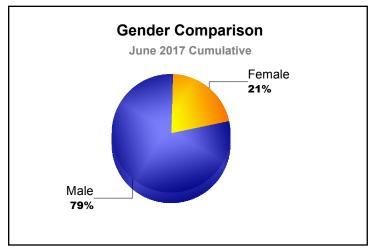
District 3234H2 As of June 2017 Cumulative

Year	New Clubs	Dropped Clubs	Gain/ Loss Clubs	New Members	Charter Members	Reinstate Members	Transfer Members	Total Member Added	Total Members Dropped	Gain/ Loss Members
2012-2013	3	0	3	210	91	18	8	327	-256	71
2013-2014	1	0	1	271	82	56	8	417	-339	78
2014-2015	2	-1	1	267	50	26	11	354	-305	49
2015-2016	7	0	7	380	188	38	18	624	-225	399
2016-2017	5	0	5	463	143	16	20	642	-320	322
Average	4	0	3	318	111	31	13	473	-289	184









MBR0065 Page 1 of 1 7/21/2017 12:52:11PM